



KEY FEATURES

- Electronic dimmer
- Electronic strobe
- Flicker-free operation
- Double yoke for easy ground standing or easy truss hanging
- Variable beam angles due to quickly interchangeable optics (12°, 30°, 13° x 40°, 50°, 110°)
- Conventional cooling, no fans, ideal for broadcast and theatre installation



SPECIFICATIONS

- RGB color mixing
- Standard lens 12°
- Electronic dimmer
- Electronic strobe, synchronized, random, pulse effect
- Flicker-free operation
- Double yoke for easy ground standing or truss hanging
- IP rating: 20 or 65 (weatherproof)

LIGHT SOURCE

- 12 LEDs Cree (4 Red, 4 Green, 4 Blue)
- Average LED lifetime: a minimum of 80% of the initial luminous flux will be maintained after approx. 50.000 hours of usage (50.000 LM80)

PHYSICAL SIZE

- Length: 168.9 mm (6.65 in)
- Width: 140.9 mm (5.55 in)
- Height: 128.5 mm (5.06 in)
- Height with bracket: 205 mm (8.07 in)
- Weight: 1.8 Kg (4 lbs)

CONTROL PROTOCOL AND PROGRAMMING

- USITT DMX512A
- DMX channels: 5
- Setting and addressing: binary dip switch or remotely
- 4 Internal automatic programs
- RDM (Remote Device Management)

ELECTRICAL SPECIFICATIONS AND CONNECTIONS

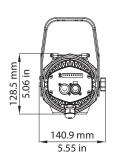
- AC power: 90-250 V, auto-sensing, 50/60 Hz, 2 m (6.6 ft) integral cable without power plug
- Max power consumption: 25 W
- Power consumption: 0.18 A at 230 V, 0.36 A at 115 V $\cos\phi$ 0.6
- DMX data in/out: 5 pin locking XLR

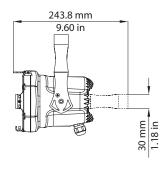
ACCESSORIES

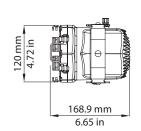
- 30° lens kit
- 50° lens kit
- 13° x 40° elliptical lens kit
- 110° flood reflector
- Support color frame holder
- Frame for internal frost filter
- Frame for external frost filter
- IP 65 rear panel



DRAWING SIZE









DMX CHARTS

5 channels			
1	red		
1 (A)	speed		
Note 1: the second function 1 (A) is enabled when channel 5 is active			
2	green		
2 (A)	speed		
Note 2: the second function 2 (A) is enabled when channel 5 is active			
3	blue		
4	strobe effect		
5	automated function		

DIP-SWITCH CHARTS

dip-switch	DMX function	DR1 function	
1	dmx channel 1	ld value 1	
2	dmx channel 2	ld value 2	
4	dmx channel 4	ld value 4	
8	dmx channel 8	ld value 8	
16	dmx channel 16	ld value 16	
32	dmx channel 32	ld value 32	
64	dmx channel 64	ld value 64	
128	dmx channel 128	ld value 128	
256	dmx channel 256	ld value 256	
auto	off	off	
test	off	off	
light on	off	off	
n.f.	off	off	
n.f.	off	off	
dr1	off	on	
3ch	on	off	
Note 1: the d conflicts.	ip-switch AUTO-TEST-LIGHT ON-DR1 m	ust be set correctly to avoid function	
led	function		
green	power		
yellow	dmx state		



PHOTOMETRIC DATA

The PinLite Led Photometric Data may be downloaded from www.coemar.com.

ACCESSORIES —

Code	Description
BC10010A001	Support color frame holder black
BC10010A002	Support color frame holder silver
PC09186	30° lens kit
PC09186/3	50° lens kit
PC09186/2	40° x 13° lens kit
PC09187	110° flood reflector
PC09188	Frame for internal frost filter
PC09188/1	Frame for external frost filter
GPAN10	IP 65 rear panel black
GPAN10/1	IP 65 rear panel silver